Ledge Light Health District – Weekly COVID-19 Report April 22, 2021

All data in this report are preliminary and subject to change as additional information becomes available.

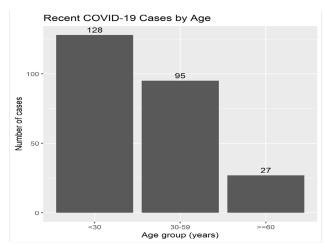
New COVID-19 cases in the previous two weeks by municipality (April 04, 2021-April 17, 2021)*

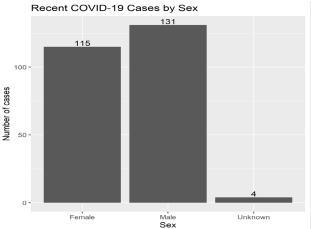
Municipality	New cases in the past 2 weeks	Average Daily Case Rate	Number of molecular tests and antigen tests in the past 2 weeks	Percentage of positive molecular tests and antigen tests in past 2 weeks
East Lyme	15	5.7	1778	1.1
Groton (town and city)	74	13.7	3156	2.9
Ledyard	14	6.8	1156	1.8
Lyme	<5	6.1	171	2.3
New London	72	19.1	9424	1.0
North Stonington	6	8.2	321	1.9
Old Lyme	11	10.7	643	1.9
Stonington	22	8.5	1313	2.1
Waterford	31	11.7	1595	2.1

^{*}This table only includes cases and tests among persons residing in community settings; it does not include cases or tests among residents of nursing home, assisted living, or correctional facilities.

Distribution of Recent COVID-19 Cases by Age and Sex

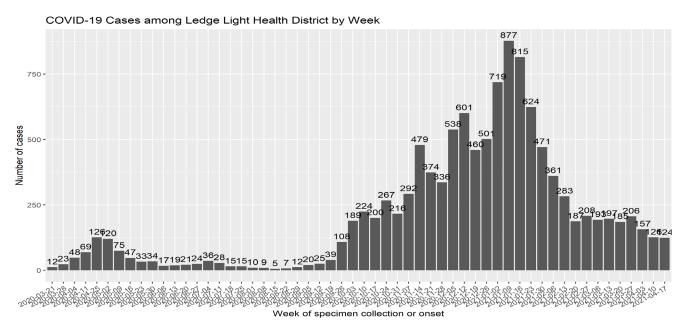
The following charts show the distribution of age and sex among people diagnosed with COVID-19 in the past two weeks in Ledge Light Health District. Only cases among persons who live in the community are included in the chart below. Cases among residents of nursing home, assisted living, or correctional facilities are excluded.





Ledge Light Health District COVID-19 Cases by Week of Specimen Collection or Onset

The graph below shows the number of COVID-19 cases among Ledge Light Health District residents since March 2020 by week. This chart includes cases among residents of congregate settings such as nursing homes and correctional facilities.



Cumulative number of COVID-19 Cases and Deaths by Town

The table below shows the total number of COVID-19 cases and associated deaths by town since the pandemic started in March 2020.

City	Cumulative number of COVID-19 cases	Cumulative number of COVID-19-associated deaths
East Lyme	1281	48
Groton (town and city)	2658	86
Ledyard	1028	10
Lyme	104	0
New London	3222	32
North Stonington	285	4
Old Lyme	331	3
Stonington	1060	27
Waterford	1558	62