Ledge Light Health District – Weekly COVID-19 Report April 1, 2021

All data in this report are preliminary and subject to change as additional information becomes available.

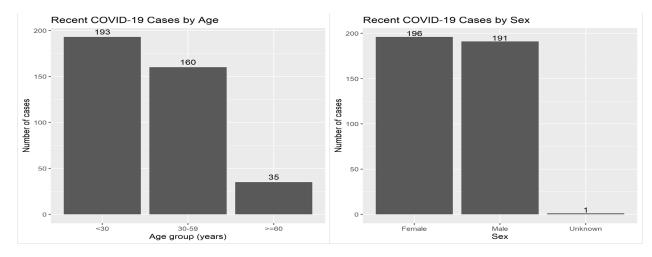
Municipality	New cases in the past 2 weeks	Average Daily Case Rate	Number of molecular tests and antigen tests in the past 2 weeks	Percentage of positive molecular tests and antigen tests in past 2 weeks
East Lyme	41	15.7	2018	2.5
Groton (town and city)	111	20.5	3533	3.7
Ledyard	51	24.7	1404	4.2
Lyme	<5	12.2	200	2.0
New London	74	19.6	9765	0.9
North Stonington	19	25.9	359	5.8
Old Lyme	16	15.5	628	2.9
Stonington	27	10.5	1340	2.3
Waterford	44	16.6	1963	2.9

New COVID-19 cases in the previous two weeks by Municipality (March 14, 2021–March 27, 2021)*

*This table only includes cases and tests among persons residing in community settings; it does not include cases or tests among residents of nursing home, assisted living, or correctional facilities.

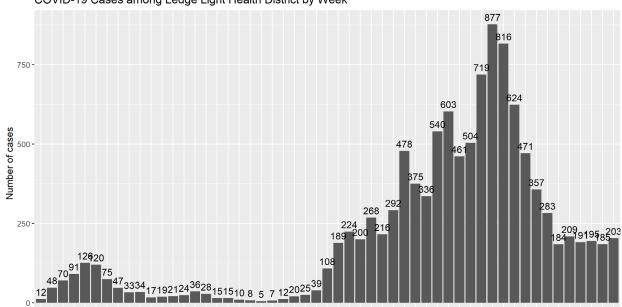
Distribution of Recent COVID-19 Cases by Age and Sex

The following charts show the distribution of age and sex among people diagnosed with COVID-19 in the past two weeks in Ledge Light Health District. Only cases among persons who live in the community are included in the chart below. Cases among residents of nursing home, assisted living, or correctional facilities are excluded.

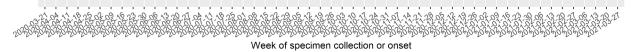


Ledge Light Health District COVID-19 Cases by Week of Specimen Collection or Onset

The graph below shows the number of COVID-19 cases among Ledge Light Health District residents since March 2020 by week. This chart includes cases among residents of congregate settings such as nursing homes and correctional facilities.







Cumulative number of COVID-19 cases and deaths by town

The table below shows the total number of COVID-19 cases and associated deaths by town since the pandemic started in March 2020.

Municipality	Cumulative number of COVID-19 cases	Cumulative number of COVID-19-associated deaths
East Lyme	1256	48
Groton (town and city)	2552	86
Ledyard	997	10
Lyme	97	0
New London	3117	29
North Stonington	273	4
Old Lyme	313	3
Stonington	1026	28
Waterford	1504	62