## Ledge Light Health District – Weekly COVID-19 Report January 28, 2021

All data in this report are preliminary and subject to change as additional information becomes available.

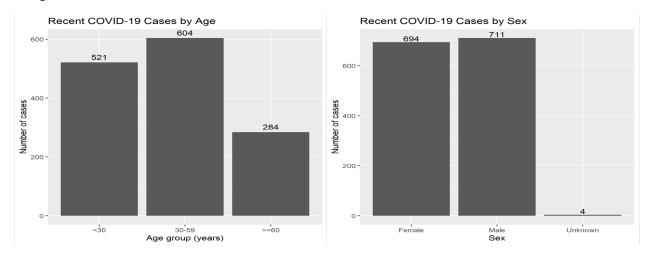
Municipality	New cases	Average Daily	Number of molecular tests and	Percentage of positive molecular tests
	in the past 2 weeks	Case Rate	antigen tests in the past 2 weeks	and antigen tests in past 2 weeks
East Lyme	120	46.0	2682	5.5
Groton (town and city)	310	57.2	5564	6.7
Ledyard	135	65.4	2299	6.8
Lyme	8	24.4	317	3.5
New London	402	106.6	6132	8.5
North Stonington	28	38.1	654	4.4
Old Lyme	50	48.5	1135	5.6
Stonington	159	61.6	2880	6.7
Waterford	181	68.5	3089	7.0

## New COVID-19 cases in the previous two weeks by municipality (January 10, 2020–January 23, 2021)\*

\*This table only includes cases and tests among persons residing in community settings; it does not include cases or tests among residents of nursing home, assisted living, or correctional facilities.

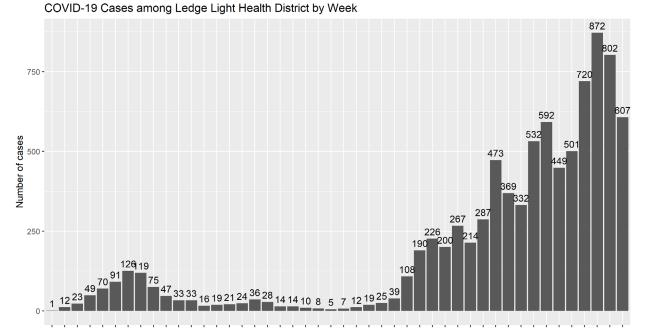
## Distribution of Recent COVID-19 Cases by Age and Sex

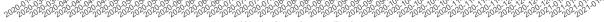
The following charts show the distribution of age and sex among people diagnosed with COVID-19 in the past two weeks in Ledge Light Health District. Only cases among persons who live in the community are included in the chart below. Cases among residents of nursing home, assisted living, or correctional facilities are excluded.





The graph below shows the number of COVID-19 cases among Ledge Light Health District residents since March 2020 by week. This chart includes cases among residents of congregate settings such as nursing homes and correctional facilities.





Week of specimen collection or onset

## Cumulative Number of COVID-19 Cases and Deaths by Town

The table below shows the total number of COVID-19 cases and associated deaths by municipality since the pandemic started in March 2020.

Municipality	Cumulative number of COVID-19 cases	Cumulative number of COVID-19-associated deaths
East Lyme	1002	42
Groton (town and city)	2005	77
Ledyard	741	10
Lyme	73	0
New London	2560	23
North Stonington	195	3
Old Lyme	254	2
Stonington	793	24
Waterford	1228	61